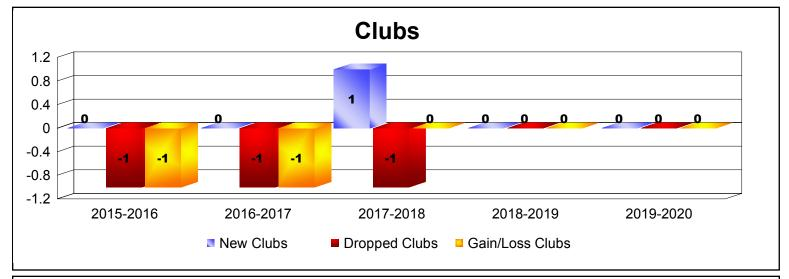
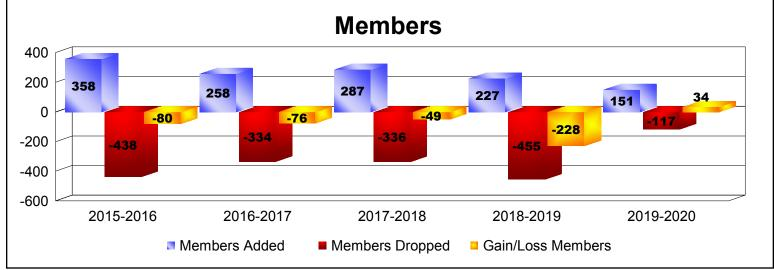
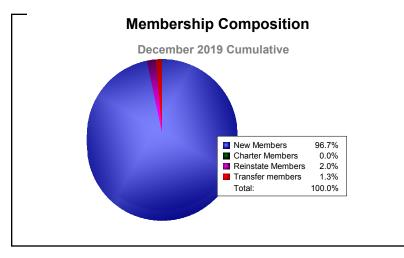
District 333 A

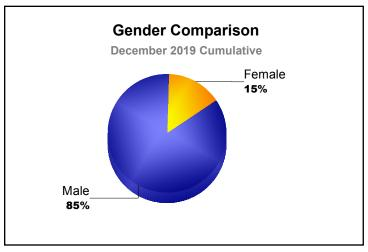
As of December 2019 Cumulative

Year	New Clubs	Dropped Clubs	Gain/ Loss Clubs	New Members	Charter Members	Reinstate Members	Transfer Members	Total Member Added	Total Members Dropped	Gain/ Loss Members
2015-2016	0	-1	-1	345	10	2	1	358	-438	-80
2016-2017	0	-1	-1	240	0	15	3	258	-334	-76
2017-2018	1	-1	0	254	29	2	2	287	-336	-49
2018-2019	0	0	0	224	0	2	1	227	-455	-228
2019-2020	0	0	0	146	0	3	2	151	-117	34
Average	0	-1	0	242	8	5	2	256	-336	-80









MBR0065 Page 1 of 1 1/6/2020 4:33:24AM